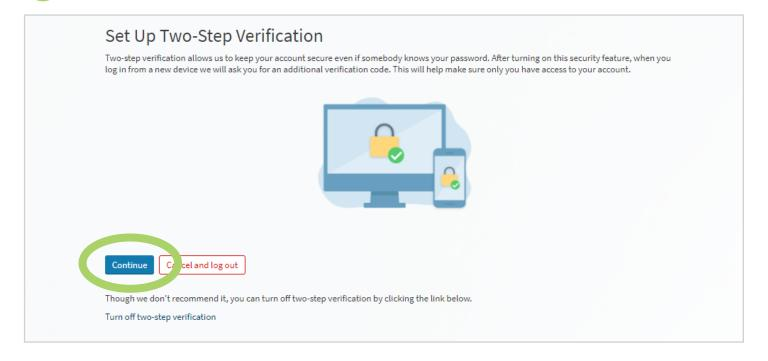
DO VIRTUALLY ANYTHING FOR YOUR HEALTH

How to complete initial two-step verification setup on your desktop computer

Log into LiveWell. From the Set Up Two-Step Verification page, select Continue.

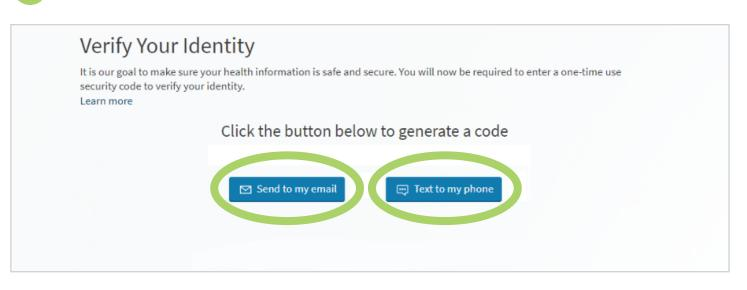


On the Verify Your Identity page, follow the instructions and fill out any required information. Select **Continue.** Note: If you already have a LiveWell account, make sure your information is up to date.

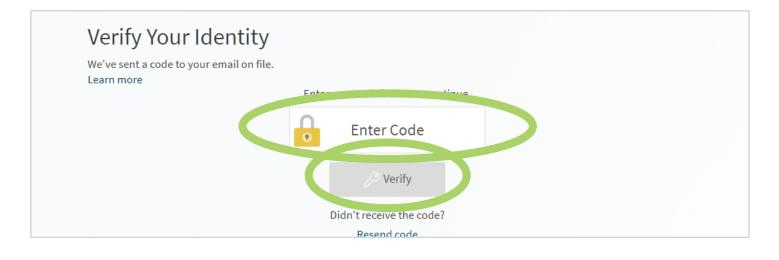
Verify Your Identity			
Two-step verification uses the contact ir up to date.	formation we have on file to verify y	rour identity. Before we begin, please mak	e sure the information below is
Your email			
Your phone			
Continue B :k			
Continue			

3

4



Enter the code and select **Verify.** Once we verify your identity, you'll be signed in and two-step verification setup is complete. Note: If you don't receive your code within a few minutes, select Resend code and check your email or text messages again. You can also try receiving your code via the other verification method instead.



X2020052r Brand (3/24) ©AAH

