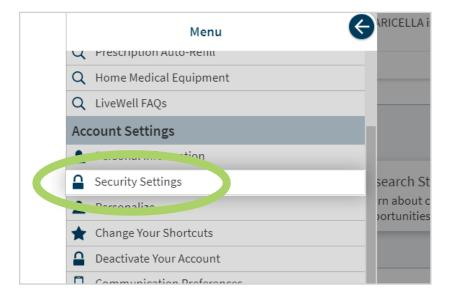
DO VIRTUALLY ANYTHING FOR YOUR HEALTH Live Well

How to use two-step verification in LiveWell ona desktop computer

Learn how to turn two-step verification on and off, plus how to opt in and out of SMS text messages when receiving one-time use security codes.

How to turn on two-step verification

1 Log into LiveWell. Select Menu and then select Security Settings.



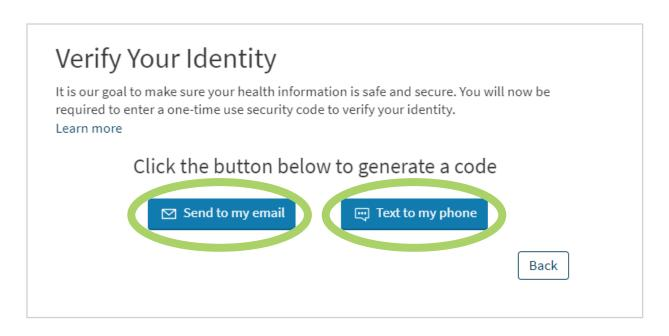
2 Under Two-Step Verification Settings, select the Turn on two-step verification button.



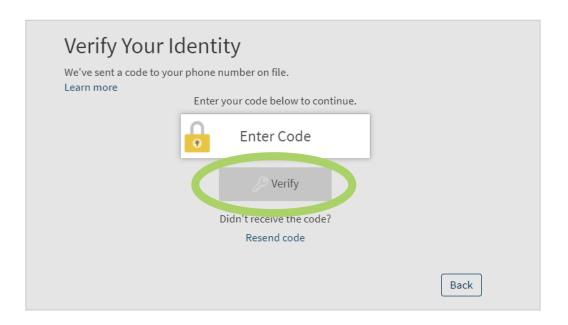


Verify Your Identity Two-step verification uses the contact information we have on file to verify your identity. Before we begin, please make sure the information below is up to date and enter your password. Your email Your phone * Password Continue

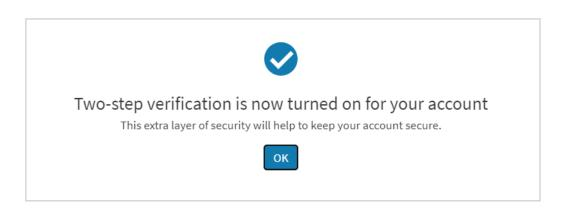
Choose to receive your one-time use security code via **email** or **text message.**Note: Receiving your code via text message is often the faster option.



5 Enter the code and select Verify. Note: If you don't receive your code within a few minutes, select Resend code and check your email or text messages again. You can also try receiving your code via the other verification method instead.



6 Once we verify your identity, two-step verification is turned on.

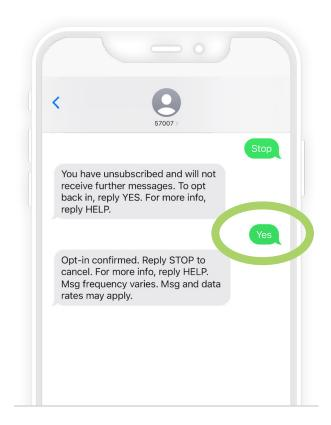


How to opt in and out of SMS text messages

If you choose to receive one-time use security codes via text message, you'll be automatically opted in to receiving SMS text messages from Advocate Aurora Health. To opt out and only receive one-time use security codes via email, reply STOP to the Advocate Aurora Health text from 57007.

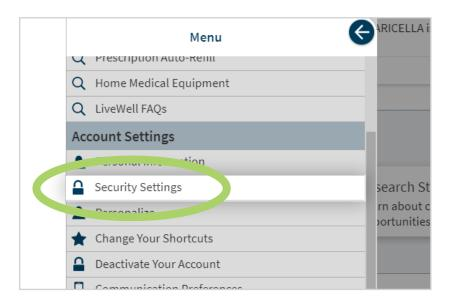


If you'd like to opt back in to receiving one-time use security codes via SMS text messages, reply YES to 57007 (Advocate Aurora Health).



How to turn off two-step verification

1 Log into LiveWell. Select Menu and then select Security Settings.



2 Under Two-Step Verification Settings, select the **Turn off two-step verification** button.

Two-Step Verification Settings Two-ster difficulty is an additional level of security to help keep your account secure—even if someone has your password. Turn off two-step verification



Verify Your Identity

Two-step verification adds an additional layer of security to your account. If you still wish to disable two-step verification, begin by entering your password below.





4 Choose to receive your one-time use security code via **email** or **text message**.

Note: Receiving your code via text message is often the faster option.



It is our goal to make sure your health information is safe and secure. You will now be required to enter a one-time use security code to verify your identity.

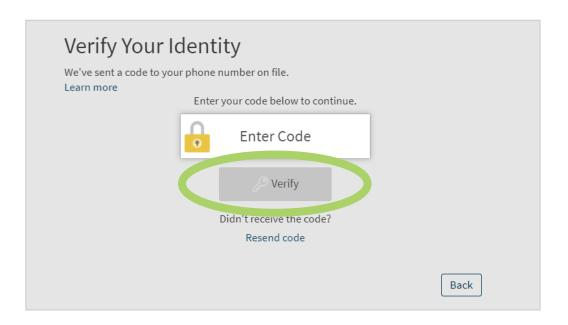
Learn more

Click the button below to generate a code



Back

Enter the code and select Verify. Note: If you don't receive your code within a few minutes, select Resend code and check your email or text messages again. You can also try receiving your code via the other verification method instead.



Once we verify your identity, two-step verification is turned off.

