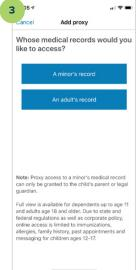
DO VIRTUALLY ANYTHING FOR YOUR HEALTH

How to request family and proxy access using the LiveWell app on your mobile device



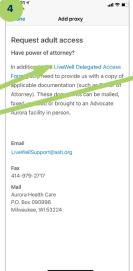




Requesting adult proxy

- Log into LiveWell. Click **Everyone** in the upper right.
- 2 Choose a family member or click on add account.
- Select whose medical records you'd like to access, either a child's or an adult's.



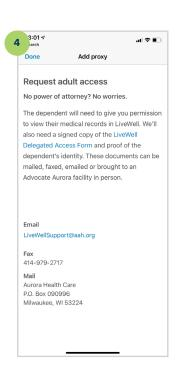






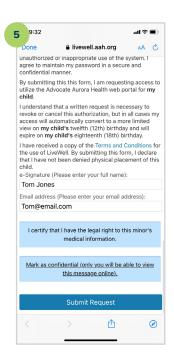
- Answer the power of attorney question. Follow the instructions and fill out any required documentation.
 - a. Log back into your
 LiveWell account and
 fill out information
 for the child you are
 requesting proxy
 access and submit
 your request.





Requesting child proxy

- To request proxy access for a child follow steps 1-3 and select a minor's record.
- Fill out information for the child you are requesting proxy access for.





Submit your request and allow 2-5 days to be granted access.

To learn more, visit aah.org/livewell/faq



Download the LiveWell app or learn

LiveWell Support Team: 855-624-9366



X2020052e Brand (3/24) ©AAH



